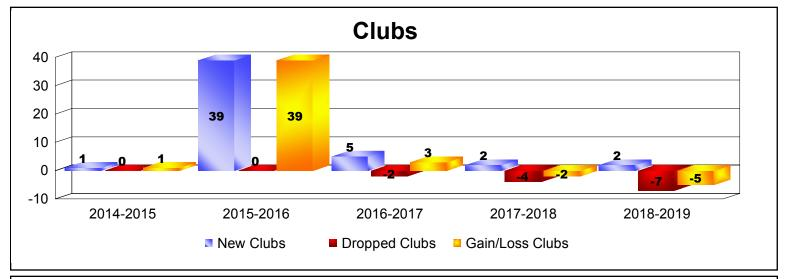
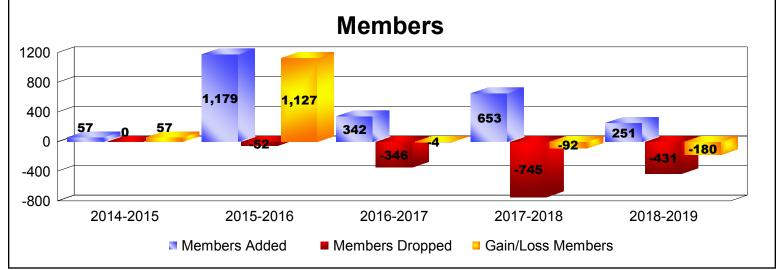
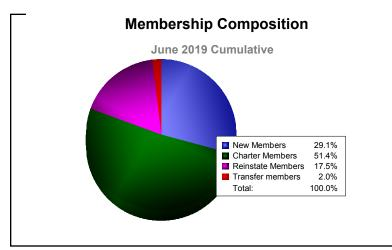
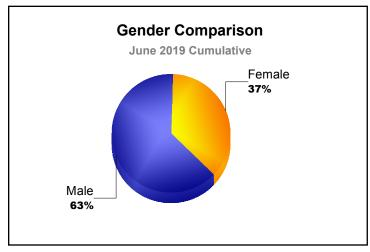
District 391 As of June 2019 Cumulative

Year	New Clubs	Dropped Clubs	Gain/ Loss Clubs	New Members	Charter Members	Reinstate Members	Transfer Members	Total Member Added	Total Members Dropped	Gain/ Loss Members
2014-2015	1	0	1	0	57	0	0	57	0	57
2015-2016	39	0	39	72	1107	0	0	1179	-52	1127
2016-2017	5	-2	3	173	161	0	8	342	-346	-4
2017-2018	2	-4	-2	429	209	7	8	653	-745	-92
2018-2019	2	-7	-5	73	129	44	5	251	-431	-180
Average	10	-3	7	149	333	10	4	496	-315	182









MBR0065 Page 1 of 1 10/3/2019 3:10:58PM